#### ATTACHMENT 3

# Headwaters Fund Grant Rating Summary November 1, 2017 Grant Round

#### Sequoia Park Zoo Foundation

Individual Scores:	79
	65
	50
	85
	80
	70
	60
Average	70

#### North Coast Small Business Development Center

.

c

Individual Scores:	48
	85
	75
	69
	65
	88
<u> </u>	<u>75</u>
Average	72

#### Norcal Procurement Technical Assistance Center

Individual Scores:	39
	65
	40
	40
	70
	86
	<u>75</u>
Average	59

Project Name: SQUAN PURK 200 Board Member Name: Dunh Pub S Date Reviewed:

0

8.4

141

Funding Requested:

This rating sheet will be used to rate each project individually. After projects are rated individually, they will be given a comparative ranking and the top ranked projects may receive funding.

Economic Impact - 50 Points Available (check off boxes which apply, a project may receive full points in any one outcome, or for providing benefits across several. S = strong, M = moderate and W = weak on any given strategy)

M	W	
X		Supports the development of pre-permitted commercial space
X		Reduces regulatory bottlenecks for business retention or creation
	1X	Supports economic development infrastructure
	X	Benefits the base or Targets of Opportunity industries
X		Develops strategies for economic development or supports existing strategies
$\times$		Provides access to external markets or plugs the leaks
		Retains and grows existing businesses
	X	Provides workforce training
	$\times$	Increases the number of new businesses through supporting entrepreneurship and innovation
		Leverages future funding or projects
	$\times$	Increases prosperity by helping low-income individuals develop business skills
	÷.	Total Points - Economic Impact
	X	

#### Impact on Environment and Quality of Life - 30 Points Available (check off all boxes which apply using the "strong, moderate, weak" scale)

#### SMW

X			Protects and/or improves the natural environment
X			Supports sustainable use of environmental resources
	X		Preserves open spaces and working landscapes including ranches and other agricultural lands
	$\mathbf{\mathbf{x}}$		Utilizes environmental knowledge in the creation of jobs
		X	Builds leadership skills
		$\mathbf{\mathbf{\mathbf{\mathbf{\mathbf{\mathbf{\mathbf{\mathbf{\mathbf{\mathbf{\mathbf{\mathbf{\mathbf{\mathbf{\mathbf{\mathbf{\mathbf{\mathbf{$	Project is in a geographically underserved area or serves an underserved population
×			Revitalizes communities/infrastructure

		1	Scoring worksneet
<u> </u> 5	m	5	
X	<b>`</b>		Builds public infrastructure
		$\mathbf{X}$	Improves public or pedestrian transportation
		$>$	Utilizes existing buildings
У			Fits with community image and identity
$[ \times$			Preserves cultural heritage
$\checkmark$			Contributes to Humboldt County being a desirable place to live
$\gamma_{0}$			Total Points - Environment and Quality of Life

#### Project Design and Readiness and Fiscal - 20 Points Available (check off boxes which apply using the "strong, moderate, weak" scale)

S	М	W	
	X		Project fulfills an unmet need.
	X		Demonstrates cross-sector support (i.e. government/private or cross industry)
<u> </u>			Ingredients for project success in place- research, planning, permitting
	X		Project scope contains sufficient detail to define success
+			Visible private industry sector support (i.e letter of support)
	4		Implementation vs preliminary phase (Implementation projects receive higher points than studies)
	+		Timeliness of project and likelihood it will succeed
		8	Diversity of funding partners and firmness of commitments
		$\left  \right\rangle$	Project budget well thought out and reasonable
		$\left  \checkmark \right $	Degree of match funding (both committed and not, with higher points for committed)
			Total Points - Design and Readiness and Fiscal



Project Name: 200

Funding Requested:

Board Member Name: Cowel Euswart Date Reviewed: 12/12/17

This rating sheet will be used to rate each project individually. After projects are rated individually, they will be given a comparative ranking and the top ranked projects may receive funding.

Economic Impact - 50 Points Available (check off boxes which apply, a project may receive full points in any one outcome, or for providing benefits across several. S = strong, M = moderate and W = weak on any given strategy)

S	М	W	
			Supports the development of pre-permitted commercial space
0	$\uparrow$		Reduces regulatory bottlenecks for business retention or creation
V			Supports economic development infrastructure
Ð	+		Benefits the base or Targets of Opportunity industries
$\checkmark$			Develops strategies for economic development or supports existing strategies
	$\bigvee$		Provides access to external markets or plugs the leaks
<ul> <li>✓</li> </ul>			Retains and grows existing businesses
			Provides workforce training
			Increases the number of new businesses through supporting entrepreneurship and innovation
		$\checkmark$	Leverages future funding or projects
		$\overline{\checkmark}$	Increases prosperity by helping low-income individuals develop business skills
25			Total Points - Economic Impact

# Impact on Environment and Quality of Life - 30 Points Available (check off all boxes which apply using the "strong, moderate, weak" scale)

#### S Μ W

			Protects and/or improves the natural environment
	$\checkmark$		Supports sustainable use of environmental resources
$\square$			Preserves open spaces and working landscapes including ranches and other agricultural lands
$\checkmark$			Utilizes environmental knowledge in the creation of jobs
$\checkmark$			Builds leadership skills
		$\checkmark$	Project is in a geographically underserved area or serves an underserved population
$\checkmark$			Revitalizes communities/infrastructure

. /

٢

30		 Total Points - Environment and Quality of Life
		Contributes to Humboldt County being a desirable place to live
$\mathcal{N}$		Preserves cultural heritage
$\checkmark$	/	Fits with community image and identity
$\checkmark$		 Utilizes existing buildings
		Improves public or pedestrian transportation
		Builds public infrastructure

#### Project Design and Readiness and Fiscal - 20 Points Available (check off boxes which apply using the "strong, moderate, weak" scale)

S	М	W	
$\overline{\nabla}$			Project fulfills an unmet need.
$\checkmark$	r		Demonstrates cross-sector support (i e government/private or cross industry)
		$\checkmark$	Ingredients for project success in place- research, planning, permitting
		Ļ	Project scope contains sufficient detail to define success
			Visible private industry sector support (i.e. letter of support)
		$\checkmark$	Implementation vs preliminary phase (Implementation projects receive higher points than studies)
			Timeliness of project and likelihood it will succeed
$\checkmark$			Diversity of funding partners and firmness of commitments
$\bigtriangledown$			Project budget well thought out and reasonable
		i	Degree of match funding (both committed and not, with higher points for committed)
15		-	Total Points - Design and Readiness and Fiscal
	-		



Project Name: 200

Funding Requested:

Board Member Name:

Date Reviewed:

This rating sheet will be used to rate each project individually. After projects are rated individually, they will be given a comparative ranking and the top ranked projects may receive funding.

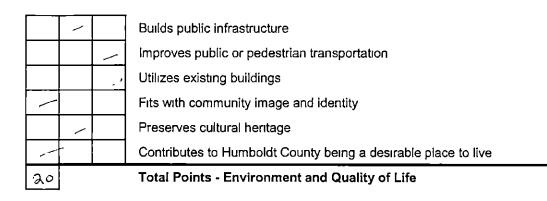
Economic Impact - 50 Points Available (check off boxes which apply, a project may receive full points in any one outcome, or for providing benefits across several. S = strong, M = moderate and W = weak on any given strategy)

<u></u>	М	W	
		1	Supports the development of pre-permitted commercial space
		/	Reduces regulatory bottlenecks for business retention or creation
	/		Supports economic development infrastructure
			Benefits the base or Targets of Opportunity industries
	-		Develops strategies for economic development or supports existing strategies
	-		Provides access to external markets or plugs the leaks
		1	Retains and grows existing businesses
_			Provides workforce training
		<	Increases the number of new businesses through supporting entrepreneurship and innovation
	·		Leverages future funding or projects
		~	Increases prosperity by helping low-income individuals develop business skills
<b>3</b> 0			Total Points - Economic Impact

#### Impact on Environment and Quality of Life - 30 Points Available (check off all boxes which apply using the "strong, moderate, weak" scale)

 S
 M
 W

 Image: Constraint of the state of



#### Project Design and Readiness and Fiscal - 20 Points Available (check off boxes which apply using the "strong, moderate, weak" scale)

S	М	W	
			Project fulfills an unmet need
		\	Demonstrates cross-sector support (i e. government/private or cross industry)
		/	Ingredients for project success in place- research, planning, permitting
	/		Project scope contains sufficient detail to define success
		/	Visible private industry sector support (i.e. letter of support)
	/		Implementation vs preliminary phase (Implementation projects receive higher points than studies)
	/		Timeliness of project and likelihood it will succeed
	-		Diversity of funding partners and firmness of commitments
		/	Project budget well thought out and reasonable
		/	Degree of match funding (both committed and not, with higher points for committed)
10			Total Points - Design and Readiness and Fiscal



Project Name: Caropy Walk Board Member Name: Cedar Reuben 12/12/17 Date Reviewed:

**Funding Requested:** 

This rating sheet will be used to rate each project individually. After projects are rated individually, they will be given a comparative ranking and the top ranked projects may receive funding.

Economic Impact - 50 Points Available (check off boxes which apply, a project may receive full points in any one outcome, or for providing benefits across several. S = strong, M = moderate and W = weak on any given strategy)

S	M	W	
			Supports the development of pre-permitted commercial space
	$\checkmark$		Reduces regulatory bottlenecks for business retention or creation
			Supports economic development infrastructure
	$\langle \rangle$		Benefits the base or Targets of Opportunity industries
$\checkmark$			Develops strategies for economic development or supports existing strategies
		<	Provides access to external markets or plugs the leaks
	$\checkmark$		Retains and grows existing businesses
	$\bigvee$		Provides workforce training
		$\left \right\rangle$	Increases the number of new businesses through supporting entrepreneurship and innovation
$\checkmark$			Leverages future funding or projects
		$\checkmark$	Increases prosperity by helping low-income individuals develop business skills
45			Total Points - Economic Impact

#### Impact on Environment and Quality of Life - 30 Points Available (check off all boxes which apply using the "strong, moderate, weak" scale)

S M W

8.4

~

1.87

$\overline{\checkmark}$			Protects and/or improves the natural environment
$\checkmark$			Supports sustainable use of environmental resources
		$\checkmark$	Preserves open spaces and working landscapes including ranches and other agricultural lands
$\checkmark$			Utilizes environmental knowledge in the creation of jobs
	$\checkmark$		Builds leadership skills
		$\checkmark$	Project is in a geographically underserved area or serves an underserved population
$\checkmark$			Revitalizes communities/infrastructure

		Builds public infrastructure
		Improves public or pedestrian transportation
	$\checkmark$	Utilizes existing buildings
$\overline{\nabla}$		Fits with community image and identity
$\square$		Preserves cultural heritage
$\checkmark$		Contributes to Humboldt County being a desirable place to live
25		Total Points - Environment and Quality of Life

#### Project Design and Readiness and Fiscal - 20 Points Available (check off boxes which apply using the "strong, moderate, weak" scale)

S	М	W	
V,			Project fulfills an unmet need.
$\overline{\mathbf{V}}$			Demonstrates cross-sector suppor: (i e. government/private or cross industry)
$\checkmark$			Ingredients for project success in place- research, planning, permitting
<b>Here</b>	$\checkmark$		Project scope contains sufficient detail to define success
			Visible private industry sector support (i.e. letter of support)
			Implementation vs preliminary phase (Implementation projects receive higher points than studies)
	$\overline{\mathbf{V}}$		Timeliness of project and likelihood it will succeed
$\overline{\mathbf{V}}$			Diversity of funding partners and firmness of commitments
$\checkmark$			Project budget well thought out and reasonable
$\checkmark$			Degree of match funding (both committed and not, with higher points for committed)
15			Total Points - Design and Readiness and Fiscal

,



Project Name: NAtive Predator Torres, Reduced Clarlopy Walk Funding Requested: \$50,000 Project Name: (N7) ----Board Member Name: Rupp

This rating sheet will be used to rate each project individually. After projects are rated individually, they will be given a comparative ranking and the top ranked projects may receive funding.

# Economic Impact - 50 Points Available (check off boxes which apply, a project may receive full points in any one outcome, or for providing benefits across several. S = strong, M = moderate and W = weak on any given strategy)

<u>S</u>	M		
		X	Supports the development of pre-permitted commercial space
			Reduces regulatory bottlenecks for business retention or creation
		X	Supports economic development infrastructure
			Benefits the base or Targets of Opportunity industries
			Develops strategies for economic development or supports existing strategies
			Provides access to external markets or plugs the leaks
_			Retains and grows existing businesses
			Provides workforce training
			Increases the number of new businesses through supporting entrepreneurship and innovation
X		ア	Leverages future funding or projects
			Increases prosperity by helping low-income individuals develop business skills
20			Total Points - Economic Impact

#### Impact on Environment and Quality of Life - 30 Points Available (check off all boxes which apply using the "strong, moderate, weak" scale)

 S
 M
 W

 Image: Solution of the second state of the se

50	Total Points - Environment and Quality of Life
	Contributes to Humboldt County being a desirable place to live
	Preserves cultural heritage
	Fits with community image and identity
	 Utilizes existing buildings
	 Improves public or pedestrian transportation
	Builds public infrastructure

#### Project Design and Readiness and Fiscal - 20 Points Available (check off boxes which apply using the "strong, moderate, weak" scale)

S	М	W	
			Project fulfills an unmet need.
X			Demonstrates cross-sector support (i.e. government/private or cross industry)
	$\times$	×	Ingredients for project success in place- research, planning, permitting
	_	X	Project scope contains sufficient detail to define success
			Visible private industry sector support (i.e. letter of support)
		X	Implementation vs preliminary phase (Implementation projects receive higher points than studies)
	X		Timeliness of project and likelihood it will succeed
	$\times$		Diversity of funding partners and firmness of commitments
X			Project budget well thought out and reasonable
	X		Degree of match funding (both committed and not, with higher points for committed)
10			Total Points - Design and Readiness and Fiscal



:



Project Name: Seguria 200 Board Member Name: Webb Date Reviewed: 11-7-2017

Funding Requested:

This rating sheet will be used to rate each project individually. After projects are rated individually, they will be given a comparative ranking and the top ranked projects may receive funding.

Economic Impact - 50 Points Available (check off boxes which apply, a project may receive full points in any one outcome, or for providing benefits across several. S = strong, M = moderate and W = weak on any given strategy)

		Supports the douglapment of are normitted commercial anexes
		Supports the development of pre-permitted commercial space
		Reduces regulatory bottlenecks for business retention or creation
		Supports economic development infrastructure
1		Benefits the base or Targets of Opportunity industries
V		Develops strategies for economic development or supports existing strategies
	1	Provides access to external markets or plugs the leaks
$\checkmark$		Retains and grows existing businesses
	1	Provides workforce training
	v	Increases the number of new businesses through supporting entrepreneurship and innovation
	V	Leverages future funding or projects
	1	Increases prosperity by helping low-income individuals develop business skills

#### Impact on Environment and Quality of Life - 30 Points Available (check off all boxes which apply using the "strong, moderate, weak" scale)

SMW

...

...

/	Protects and/or improves the natural environment
	Supports sustainable use of environmental resources
	Preserves open spaces and working landscapes including ranches and other agricultural lands
$\checkmark$	Utilizes environmental knowledge in the creation of jobs
	Builds leadership skills
	Project is in a geographically underserved area or serves an underserved population
	Revitalizes communities/infrastructure

	Builds public infrastructure
	Improves public or pedestrian transportation
/√	Utilizes existing buildings
	Fits with community image and identity
	Preserves cultural heritage
	Contributes to Humboldt County being a desirable place to live
25	Total Points - Environment and Quality of Life

#### Project Design and Readiness and Fiscal - 20 Points Available (check off boxes which apply using the "strong, moderate, weak" scale)

S	М	W	
	7	$\Box$	Project fulfills an unmet need.
		1. K	Demonstrates cross-sector support (i.e. government/private or cross industry)
	$\checkmark$	ON.	Ingredients for project success in place- research, planning, permitting
		$\checkmark$	Project scope contains sufficient detail to define success
		$\overline{}$	Visible private industry sector support (i.e letter of support)
	$\checkmark$		Implementation vs preliminary phase (Implementation projects receive higher points than studies)
	$\nabla$		Timeliness of project and likelihood it will succeed
	1	$\overline{V}_{l}$	Diversity of funding partners and firmness of commitments
		36	Project budget well thought out and reasonable
			Degree of match funding (both committed and not, with higher points for committed)
1B	5		Total Points - Design and Readiness and Fiscal



Project Name: NATIVE PREN & CAMEPY WALK Board Member Name: GS. Date Reviewed: 12-12-7017

Funding Requested \$50,000

This rating sheet will be used to rate each project individually. After projects are rated individually, they will be given a comparative ranking and the top ranked projects may receive funding.

Economic Impact - 50 Points Available (check off boxes which apply, a project may receive full points in any one outcome, or for providing benefits across several. S = strong, M = moderate and W = weak on any given strategy)

S	M	W	
5		#	Supports the development of pre-permitted commercial space
	2		Reduces regulatory bottlenecks for business retention or creation
5		e	Supports economic development infrastructure
5		ж.	Benefits the base or Targets of Opportunity industries
5			Develops strategies for economic development or supports existing strategies
5			Provides access to external markets or plugs the leaks
5	3		Retains and grows existing businesses
		1	Provides workforce training
		ŀ	Increases the number of new businesses through supporting entrepreneurship and innovation
	3		Leverages future funding or projects
		F	Increases prosperity by helping low-income individuals develop business skills
38			Total Points - Economic Impact

#### Impact on Environment and Quality of Life - 30 Points Available (check off all boxes which apply using the "strong, moderate, weak" scale)

SMW

. .

...

3			Protects and/or improves the natural environment
3		.,e	Supports sustainable use of environmental resources
3.		1	Preserves open spaces and working landscapes including ranches and other agricultural lands
S		- 24	Utilizes environmental knowledge in the creation of jobs
	a	4	Builds leadership skills
		12	Project is in a geographically underserved area or serves an underserved population
3		1.0	Revitalizes communities/infrastructure

10	28	Total Points - Environment and Quality of Life	
3	-	Contributes to Humboldt County being a desirable place to live	
3	-	Preserves cultural heritage	
3		Fits with community image and identity	
3		Utilizes existing buildings	
		Improves public or pedestrian transportation	
3		Builds public infrastructure	

#### Project Design and Readiness and Fiscal - 20 Points Available (check off boxes which apply using the "strong, moderate, weak" scale)

S	М	W	
2			Project fulfills an unmet need.
2			Demonstrates cross-sector support (i.e. government/private or cross industry)
2			Ingredients for project success in place- research, planning, permitting
2		-	Project scope contains sufficient detail to define success
•			Visible private industry sector support (i.e. letter of support)
		a	Implementation vs preliminary phase (Implementation projects receive higher points than studies)
	1		Timeliness of project and likelihood it will succeed
		0	Diversity of funding partners and firmness of commitments
2			Project budget well thought out and reasonable
2		14 C	Degree of match funding (both committed and not, with higher points for committed)
	13		Total Points - Design and Readiness and Fiscal

0 3828

Project Name: NOAM (OASK SBDC Dianna Board Member Name: Date Reviewed:

Funding Requested:

This rating sheet will be used to rate each project individually. After projects are rated individually, they will be given a comparative ranking and the top ranked projects may receive funding.

Economic Impact - 50 Points Available (check off boxes which apply, a project may receive full points in any one outcome, or for providing benefits across several. S = strong, M = moderate and W = weak on any given strategy)

S	М	W	
	7		Supports the development of pre-permitted commercial space
X			Reduces regulatory bottlenecks for business retention or creation
	7		Supports economic development infrastructure
$\mathbf{X}$			Benefits the base or Targets of Opportunity industries
	1		Develops strategies for economic development or supports existing strategies
	$\left  \right\rangle$		Provides access to external markets or plugs the leaks
$\mathbf{X}$			Retains and grows existing businesses
$\mathbf{X}$	1		Provides workforce training
		$ \lambda $	Increases the number of new businesses through supporting entrepreneurship and innovation
	$\prec$		Leverages future funding or projects
	>		Increases prospenty by helping low-income individuals develop business skills
	1 mp		Total Points - Economic Impact

#### Impact on Environment and Quality of Life - 30 Points Available (check off all boxes which apply using the "strong, moderate, weak" scale)

#### S M W

	×		Protects and/or improves the natural environment
	$\times$		Supports sustainable use of environmental resources
	$\left  \gamma \right $		Preserves open spaces and working landscapes including ranches and other agricultural lands
	ł	M	
X			Builds leadership skills
$\boldsymbol{\lambda}$			Project is in a geographically underserved area or serves an underserved population
	$\left  \right\rangle$		Revitalizes communities/infrastructure

\$		Total Points - Environment and Quality of Life
 X	•	Contributes to Humboldt County being a desirable place to live
$\mathbf{\lambda}$	`	Preserves cultural heritage
$\neg$		Fits with community image and identity
$\left  \right\rangle$		Utilizes existing buildings
	$\checkmark$	Improves public or pedestrian transportation
7		Builds public infrastructure

# Project Design and Readiness and Fiscal - 20 Points Available (check off boxes which apply using the "strong, moderate, weak" scale)

S	М	W	
Y		•	Project fulfills an unmet need.
	Y	1	Demonstrates cross-sector support (i.e. government/pnvate or cross industry)
		X	Ingredients for project success in place- research, planning, permitting
4	-	145	Project scope contains sufficient detail to define success
	$\mathbf{X}$		Visible private industry sector support (i e. letter of support)
	<del>\</del>		Implementation vs preliminary phase (Implementation projects receive higher points than studies)
X	·		Timeliness of project and likelihood it will succeed
	[	X	Diversity of funding partners and firmness of commitments
	X		Project budget well thought out and reasonable
	$ \lambda $		Degree of match funding (both committed and not, with higher points for committed)
I,			Total Points - Design and Readiness and Fiscal

|--|

Project Name: NCSB SUCCESSION Board Member Name: artuck Ecu Sw00074 12/12/12 Date Reviewed:

Funding Requested:

This rating sheet will be used to rate each project individually. After projects are rated individually, they will be given a comparative ranking and the top ranked projects may receive funding.

Economic Impact - 50 Points Available (check off boxes which apply, a project may receive full points in any one outcome, or for providing benefits across several. S = strong, M = moderate and W = weak on any given strategy)

S	М	W	
7	Ĺ		Supports the development of pre-permitted commercial space
$\checkmark$			Reduces regulatory bottlenecks for business retention or creation
$\checkmark$			Supports economic development infrastructure
V	Ĺ		Benefits the base or Targets of Opportunity industries
			Develops strategies for economic development or supports existing strategies
			Provides access to external markets or plugs the leaks
$\checkmark$			Retains and grows existing businesses
	1		Provides workforce training
		$\checkmark$	Increases the number of new businesses through supporting entrepreneurship and innovation
	V		Leverages future funding or projects
			Increases prospenty by helping low-income individuals develop business skills
45			Total Points - Economic Impact

# Impact on Environment and Quality of Life - 30 Points Available (check off all boxes which apply using the "strong, moderate, weak" scale)

#### S Μ W

		$\checkmark$	Protects and/or improves the natural environment
		$\checkmark$	Supports sustainable use of environmental resources
,		$\checkmark$	Preserves open spaces and working landscapes including ranches and other agricultural lands
	$\checkmark$		Utilizes environmental knowledge in the creation of jobs
V			Builds leadership skills
V			Project is in a geographically underserved area or serves an underserved population
/			Revitalizes communities/infrastructure

<b></b>	r		
			Builds public infrastructure
		$\checkmark$	Improves public or pedestrian transportation
			Utilizes existing buildings
$\square$			Fits with community image and identity
$\overline{}$			Preserves cultural heritage
			Contributes to Humboldt County being a desirable place to live
২১			Total Points - Environment and Quality of Life

#### Project Design and Readiness and Fiscal - 20 Points Available (check off boxes which apply using the "strong, moderate, weak" scale)

S	М	W	
			Project fulfills an unmet need
$\checkmark$			Demonstrates cross-sector support (i.e. government/private or cross industry)
			Ingredients for project success in place- research, planning, permitting
$\checkmark$			Project scope contains sufficient detail to define success
	$\checkmark$		Visible private industry sector support (i.e. letter of support)
$\checkmark$			Implementation vs preliminary phase (Implementation projects receive higher points than studies)
$\checkmark$			Timeliness of project and likelihood it will succeed
		$\checkmark$	Diversity of funding partners and firmness of commitments
			Project budget well thought out and reasonable
	$\checkmark$		Degree of match funding (both committed and not, with higher points for committed)
18			Total Points - Design and Readiness and Fiscal



Project Name: Succession Planning

Funding Requested:

 $\overline{\gamma}$ 

Board Member Name: 🕞 上

Date Reviewed:

~

. .

....

This rating sheet will be used to rate each project individually. After projects are rated individually, they will be given a comparative ranking and the top ranked projects may receive funding.

Economic Impact - 50 Points Available (check off boxes which apply, a project may receive full points in any one outcome, or for providing benefits across several. S = strong, M = moderate and W = weak on any given strategy)

<u>S</u>	M	W	
			Supports the development of pre-permitted commercial space
			Reduces regulatory bottlenecks for business retention or creation
			Supports economic development infrastructure
			Benefits the base or Targets of Opportunity industries
			Develops strategies for economic development or supports existing strategies
			Provides access to external markets or plugs the leaks
			Retains and grows existing businesses
			Provides workforce training
			Increases the number of new businesses through supporting entrepreneurship and innovation
			Leverages future funding or projects
			Increases prosperity by helping low-income individuals develop business skills
30	40		Total Points - Economic Impact

#### Impact on Environment and Quality of Life - 30 Points Available (check off all boxes which apply using the "strong, moderate, weak" scale)

#### S M W

Protects and/or improves the natural environment
Supports sustainable use of environmental resources
Preserves open spaces and working landscapes including ranches and other agricultural lands
 Utilizes environmental knowledge in the creation of jobs
Builds leadership skills
Project is in a geographically underserved area or serves an underserved population
Revitalizes communities/infrastructure

		Fits with community image and identity Preserves cultural bentage
		Preserves cultural heritage
		Contributes to Humboldt County being a desirable place to live
20		Total Points - Environment and Quality of Life

#### Project Design and Readiness and Fiscal - 20 Points Available (check off boxes which apply using the "strong, moderate, weak" scale)

S	Μ	W	
			Project fulfills an unmet need.
			Demonstrates cross-sector support (i e. government/private or cross industry)
			Ingredients for project success in place- research, planning, permitting
			Project scope contains sufficient detail to define success
			Visible private industry sector support (i.e. letter of support)
			Implementation vs preliminary phase (Implementation projects receive higher points than studies)
			Timeliness of project and likelihood it will succeed
			Diversity of funding partners and firmness of commitments
			Project budget well thought out and reasonable
			Degree of match funding (both committed and not, with higher points for committed)
15			Total Points - Design and Readiness and Fiscal

|--|

Project Name: Cedar Renden Board Member Name: Business Succession Program Date Reviewed: 12/12/17

Funding Requested:

This rating sheet will be used to rate each project individually. After projects are rated individually, they will be given a comparative ranking and the top ranked projects may receive funding.

Economic Impact - 50 Points Available (check off boxes which apply, a project may receive full points in any one outcome, or for providing benefits across several. S = strong, M = moderate and W = weak on any given strategy)

S	М	W	
		<b>√</b>	Supports the development of pre-permitted commercial space
	$\checkmark$		Reduces regulatory bottlenecks for business retention or creation
			Supports economic development infrastructure
$\checkmark$			Benefits the base or Targets of Opportunity industries
$\checkmark$			Develops strategies for economic development or supports existing strategies
	$\checkmark$		Provides access to external markets or plugs the leaks
$\overline{\mathbf{V}}$			Retains and grows existing businesses
	$\checkmark$		Provides workforce training
	$\overline{\mathbf{V}}$		Increases the number of new businesses through supporting entrepreneurship and innovation
		4	Leverages future funding or projects
	$\bigvee$		Increases prosperity by helping low-income individuals develop business skills
40			Total Points - Economic Impact

#### Impact on Environment and Quality of Life - 30 Points Available (check off all boxes which apply using the "strong, moderate, weak" scale)

#### S M W

		$\checkmark$	Protects and/or improves the natural environment
		$\checkmark$	Supports sustainable use of environmental resources
			Preserves open spaces and working landscapes including ranches and other agricultural lands
		$\checkmark$	Utilizes environmental knowledge in the creation of jobs
$\checkmark$			Builds leadership skills
	$\checkmark$		Project is in a geographically underserved area or serves an underserved population
	$\checkmark$		Revitalizes communities/infrastructure

		$\checkmark$	Builds public infrastructure
		$\checkmark$	Improves public or pedestrian transportation
		$\checkmark$	Utilizes existing buildings
	$\checkmark$		Fits with community image and identity
	$\checkmark$		Preserves cultural heritage
	$\checkmark$		Contributes to Humboldt County being a desirable place to live
10			Total Points - Environment and Quality of Life

# Project Design and Readiness and Fiscal - 20 Points Available (check off boxes which apply using the "strong, moderate, weak" scale)

S	Μ	W	
$\checkmark$			Project fulfills an unmet need.
	$\checkmark$		Demonstrates cross-sector support (i.e. government/private or cross industry)
$\checkmark$			Ingredients for project success in place- research, planning, permitting
		<u> </u>	Project scope contains sufficient detail to define success
$\overline{\mathbf{V}}$			Visible private industry sector support (i.e. letter of support)
$\checkmark$			Implementation vs preliminary phase (Implementation projects receive higher points than studies)
$\checkmark$			Timeliness of project and likelihood it will succeed
	$\checkmark$		Diversity of funding partners and firmness of commitments
_	$\checkmark$		Project budget well thought out and reasonable
	$\checkmark$		Degree of match funding (both committed and not, with higher points for committed)
19			Total Points - Design and Readiness and Fiscal



.

Grand Total for the Project

.

Project Name: Hubblet Canty Burness Section Funding Requested: #29, 918 Board Member Name: Rupp Date Reviewed:

This rating sheet will be used to rate each project individually. After projects are rated individually, they will be given a comparative ranking and the top ranked projects may receive funding.

Economic Impact - 50 Points Available (check off boxes which apply, a project may receive full points in any one outcome, or for providing benefits across several. S = strong, M = moderate and W = weak on any given strategy)

N	VV	
		Supports the development of pre-permitted commercial space
		Reduces regulatory bottlenecks for business retention or creation
		Supports economic development infrastructure
		Benefits the base or Targets of Opportunity industries
		Develops strategies for economic development or supports existing strategies
	X	Provides access to external markets or plugs the leaks
		Retains and grows existing businesses
		Provides workforce training
		Increases the number of new businesses through supporting entrepreneurship and innovation
		Leverages future funding or projects
		Increases prosperity by helping low-income individuals develop business skills
		Total Points - Economic Impact

#### Impact on Environment and Quality of Life - 30 Points Available (check off all boxes which apply using the "strong, moderate, weak" scale)

S M W

C

8.8

VA/

Protects and/or improves the natural environment
Supports sustainable use of environmental resources
Preserves open spaces and working landscapes including ranches and other agricultural lands
Utilizes environmental knowledge in the creation of jobs
Builds leadership skills
Project is in a geographically underserved area or serves an underserved population
Revitalizes communities/infrastructure

_		Builds public infrastructure
		Improves public or pedestrian transportation
		Utilizes existing buildings
		Fits with community image and identity
		Preserves cultural heritage
		Contributes to Humboldt County being a desirable place to live
1D		Total Points - Environment and Quality of Life

# Project Design and Readiness and Fiscal - 20 Points Available (check off boxes which apply using the "strong, moderate, weak" scale)

S	М	W
---	---	---

		Project fulfills an unmet need.
X		Demonstrates cross-sector support (i.e. government/private or cross industry)
		Ingredients for project success in place- research, planning, permitting
X		Project scope contains sufficient detail to define success
		Visible private industry sector support (i.e. letter of support)
		Implementation vs preliminary phase (Implementation projects receive higher points than studies)
		Timeliness of project and likelihood it will succeed
	_	Diversity of funding partners and fimmess of commitments
	 	Project budget well thought out and reasonable
		Degree of match funding (both committed and not, with higher points for committed)
26		Total Points - Design and Readiness and Fiscal





#### Headwaters Fund List of Criteria and **Scoring Worksheet**

Business Succession Project Name: Board Member Name: しいとりわ 11-7-2017 Date Reviewed:

Funding Requested:

This rating sheet will be used to rate each project individually. After projects are rated individually, they will be given a comparative ranking and the top ranked projects may receive funding.

Economic Impact - 50 Points Available (check off boxes which apply, a project may receive full points in any one outcome, or for providing benefits across several. S = strong, M = moderate and W = weak on any given strategy)

S	Μ	W	
			Supports the development of pre-permitted commercial space
			Reduces regulatory bottlenecks for business retention or creation
		,	Supports economic development infrastructure
$\checkmark$			Benefits the base or Targets of Opportunity industries
$\checkmark$			Develops strategies for economic development or supports existing strategies
	$\vee$		Provides access to external markets or plugs the leaks
$\checkmark$			Retains and grows existing businesses
			Provides workforce training
			Increases the number of new businesses through supporting entrepreneurship and innovation
_			Leverages future funding or projects
		$\checkmark$	Increases prosperity by helping low-income individuals develop business skills
ĦD	35	, )	Total Points - Economic Impact

#### Impact on Environment and Quality of Life - 30 Points Available (check off all boxes which apply using the "strong, moderate, weak" scale)

S	M	W	
			Protects and/or improves the natural environment
		<u> </u>	Supports sustainable use of environmental resources
		<u> </u>	Preserves open spaces and working landscapes including ranches and other agricultural lands
/			Utilizes environmental knowledge in the creation of jobs
	/		Builds leadership skills
			Project is in a geographically underserved area or serves an underserved population
$\checkmark$			Revitalizes communities/infrastructure

		Builds public infrastructure
		Improves public or pedestrian transportation
,	/	Utilizes existing buildings
$\checkmark$		Fits with community image and identity
	/	Preserves cultural heritage
V		Contributes to Humboldt County being a desirable place to live
25		Total Points - Environment and Quality of Life

#### Project Design and Readiness and Fiscal - 20 Points Available (check off boxes which apply using the "strong, moderate, weak" scale)

S	M	W	
$\checkmark$	/		Project fulfills an unmet need
$\checkmark$			Demonstrates cross-sector support (i.e. government/private or cross industry)
			Ingredients for project success in place- research, planning, permitting
V	1		Project scope contains sufficient detail to define success
$\checkmark$			Visible private industry sector support (i.e. letter of support)
$\checkmark$			Implementation vs preliminary phase (Implementation projects receive higher points than studies)
•			Timeliness of project and likelihood it will succeed
	/		Diversity of funding partners and firmness of commitments
	1		Project budget well thought out and reasonable
			Degree of match funding (both committed and not, with higher points for committed)
20			Total Points - Design and Readiness and Fiscal



Project Name: SBDC - Success 100 PLIAUMING Funding Requested 29918 Board Member Name: 65 0% MATCH Date Reviewed: 12-12-2017 This rating sheet will be used to rate each project individually. After projects are rated individually,

they will be given a comparative ranking and the top ranked projects may receive funding.

Economic Impact - 50 Points Available (check off boxes which apply, a project may receive full points in any one outcome, or for providing benefits across several. S = strong, M = moderate and W = weak on any given strategy)

<u> </u>	_M		
		$\bigcirc$	Supports the development of pre-permitted commercial space
		$\mathcal{O}$	Reduces regulatory bottlenecks for business retention or creation
5			Supports economic development infrastructure
5			Benefits the base or Targets of Opportunity industries
Ľ.	3		Develops strategies for economic development or supports existing strategies
		O	Provides access to external markets or plugs the leaks
	3		Retains and grows existing businesses
		$\bigcirc$	Provides workforce training
			increases the number of new businesses through supporting entrepreneurship and innovation
		ĹĽ	Leverages future funding or projects
		1-1-	Increases prosperity by helping low-income individuals develop business skills
	19		Total Points - Economic Impact

# Impact on Environment and Quality of Life - 30 Points Available (check off all boxes which apply using the "strong, moderate, weak" scale)

#### S M W

~

. .


...

		0	Protects and/or improves the natural environment
		$\bigcirc$	Supports sustainable use of environmental resources
		$\bigcirc$	Preserves open spaces and working landscapes including ranches and other agricultural lands
		$\bigcirc$	Utilizes environmental knowledge in the creation of jobs
3			Builds leadership skills
	X		Project is in a geographically underserved area or serves an underserved population
3			Revitalizes communities/infrastructure

	14	)	Total Points - Environment and Quality of Life
3			Contributes to Humboldt County being a desirable place to live
3			Preserves cultural heritage
	2		Fits with community image and identity
	2		Utilizes existing buildings
		0	Improves public or pedestrian transportation
		$\bigcirc$	Builds public infrastructure

# Project Design and Readiness and Fiscal - 20 Points Available (check off boxes which apply using the "strong, moderate, weak" scale)

S	М	W	
2			Project fulfills an unmet need.
	]]		Demonstrates cross-sector support (i.e. government/private or cross industry)
	ĺ		Ingredients for project success in place- research, planning, permitting
	-1		Project scope contains sufficient detail to define success
2	1		Visible private industry sector support (i.e. letter of support)
2	-		Implementation vs preliminary phase (Implementation projects receive higher points than studies)
	1	)	Timeliness of project and likelihood it will succeed
			Diversity of funding partners and firmness of commitments
	f		Project budget well thought out and reasonable
		$\left  \bigcirc \right $	Degree of match funding (both committed and not, with higher points for committed)
	11		Total Points - Design and Readiness and Fiscal



Project Name: Nor Cal Prociremina Board Member Name: Dunn Date Reviewed:

N)

Funding Requested:

This rating sheet will be used to rate each project individually. After projects are rated individually, they will be given a comparative ranking and the top ranked projects may receive funding.

Economic Impact - 50 Points Available (check off boxes which apply, a project may receive full points in any one outcome, or for providing benefits across several. S = strong, M = moderate and W = weak on any given strategy)

S	М	W	
		X	Supports the development of pre-permitted commercial space
ト			Reduces regulatory bottlenecks for business retention or creation
X	1		Supports economic development infrastructure
У			Benefits the base or Targets of Opportunity industries
Y			Develops strategies for economic development or supports existing strategies
	×	~	Provides access to external markets or plugs the leaks
	×		Retains and grows existing businesses
	X	×	Provides workforce training
		X	Increases the number of new businesses through supporting entrepreneurship and innovation
	$\left  \right. \right. $		Leverages future funding or projects
	,	$\prec$	Increases prosperity by helping low-income individuals develop business skills
ANG;	w		Total Points - Economic Impact

# Impact on Environment and Quality of Life - 30 Points Available (check off all boxes which apply using the "strong, moderate, weak" scale)

#### S M W

		×	Protects and/or improves the natural environment
	×		Supports sustainable use of environmental resources
		+	Preserves open spaces and working landscapes including ranches and other agricultural lands
X	×		Utilizes environmental knowledge in the creation of jobs
	¥		Builds leadership skills
		X	Project is in a geographically underserved area or serves an underserved population
		X	Revitalizes communities/infrastructure



#### Project Design and Readiness and Fiscal - 20 Points Available (check off boxes which apply using the "strong, moderate, weak" scale)

	Project fulfills an unmet need.
X	Demonstrates cross-sector support (i.e. government/private or cross industry)
X	Ingredients for project success in place- research, planning, permitting
X	Project scope contains sufficient detail to define success
X	Visible private industry sector support (i.e. letter of support)
×	Implementation vs preliminary phase (Implementation projects receive higher points than studies)
8	Timeliness of project and likelihood it will succeed
	Diversity of funding partners and firmness of commitments
X	Project budget well thought out and reasonable
X	Degree of match funding (both committed and not, with higher points for committed)
SI	Total Points - Design and Readiness and Fiscal

ABSTAIN DUE TO OBSERVATION BY GOES OF NO Funding Requested: MATCHING FUNDS

Project Name: NOR OL PROCUREMENT Board Member Name: CHUCK ELSWORTH Date Reviewed: 12/12/12

This rating sheet will be used to rate each project individually. After projects are rated individually, they will be given a comparative ranking and the top ranked projects may receive funding.

Economic Impact - 50 Points Available (check off boxes which apply, a project may receive full points in any one outcome, or for providing benefits across several. S = strong, M = moderate and W = weak on any given strategy)

M	W	
		Supports the development of pre-permitted commercial space
<u> </u>		Reduces regulatory bottlenecks for business retention or creation
		Supports economic development infrastructure
		Benefits the base or Targets of Opportunity industries
		Develops strategies for economic development or supports existing strategies
		Provides access to external markets or plugs the leaks
ĺ		Retains and grows existing businesses
		Provides workforce training
$\checkmark$		Increases the number of new businesses through supporting entrepreneurship and innovation
, V		Leverages future funding or projects
		Increases prospenty by helping low-income individuals develop business skills
		Total Points - Economic Impact

#### Impact on Environment and Quality of Life - 30 Points Available (check off all boxes which apply using the "strong, moderate, weak" scale)

S	M	W	
	$\checkmark$	•	Protects and/or improves the natural environment
	~		Supports sustainable use of environmental resources
	V		Preserves open spaces and working landscapes including ranches and other agricultural lands
	Ĺ	1	Utilizes environmental knowledge in the creation of jobs
i			Builds leadership skills
$\checkmark$			Project is in a geographically underserved area or serves an underserved population
1			Revitalizes communities/infrastructure

. . .

	Ĺ		Builds public infrastructure
·/			Improves public or pedestrian transportation
í			Utilizes existing buildings
	i/		<ul> <li>Fits with community image and identity</li> </ul>
		$\checkmark$	Preserves cultural heritage
			Contributes to Humboldt County being a desirable place to live
28			Total Points - Environment and Quality of Life

#### Project Design and Readiness and Fiscal - 20 Points Available (check off boxes which apply using the "strong, moderate, weak" scale)

S	,M	W	
			Project fulfills an unmet need.
	,		Demonstrates cross-sector support (i.e. government/private or cross industry)
			Ingredients for project success in place- research, planning, permitting
$\checkmark$			Project scope contains sufficient detail to define success
			Visible private industry sector support (i.e. letter of support)
	V		Implementation vs preliminary phase (Implementation projects receive higher points than studies)
$\checkmark$	r		Timeliness of project and likelihood it will succeed
			Diversity of funding partners and firmness of commitments
$\checkmark$			Project budget well thought out and reasonable
			Degree of match funding (both committed and not, with higher points for committed)
86			Total Points - Design and Readiness and Fiscal



Project Name: PTACBoard Member Name:  $C_{e-1}$ Date Reviewed:

Funding Requested:

This rating sheet will be used to rate each project individually. After projects are rated individually, they will be given a comparative ranking and the top ranked projects may receive funding.

Economic Impact - 50 Points Available (check off boxes which apply, a project may receive full points in any one outcome, or for providing benefits across several. S = strong, M = moderate and W = weak on any given strategy)

М	W	
		Supports the development of pre-permitted commercial space
		Reduces regulatory bottlenecks for business retention or creation
		Supports economic development infrastructure
		Benefits the base or Targets of Opportunity industries
		Develops strategies for economic development or supports existing strategies
		Provides access to external markets or plugs the leaks
		Retains and grows existing businesses
		Provides workforce training
		Increases the number of new businesses through supporting entrepreneurship and innovation
		Leverages future funding or projects
		Increases prosperity by helping low-income individuals develop business skills
		Total Points - Economic Impact

#### Impact on Environment and Quality of Life - 30 Points Available (check off all boxes which apply using the "strong, moderate, weak" scale)

#### S M W

. .

...

Protects and/or improves the natural environment
Supports sustainable use of environmental resources
Preserves open spaces and working landscapes including ranches and other agricultural lands
Utilizes environmental knowledge in the creation of jobs
Builds leadership skills
Project is in a geographically underserved area or serves an underserved population
Revitalizes communities/infrastructure

30		Total Points - Environment and Quality of Life
		Contributes to Humboldt County being a desirable place to live
		Preserves cultural heritage
		Fits with community image and identity
		Utilizes existing buildings
		Improves public or pedestrian transportation
	_	Builds public infrastructure

#### Project Design and Readiness and Fiscal - 20 Points Available (check off boxes which apply using the "strong, moderate, weak" scale)

S	М	W	
			Project fulfills an unmet need
_			Demonstrates cross-sector support (i.e. government/private or cross industry)
			Ingredients for project success in place- research, planning, permitting
			Project scope contains sufficient detail to define success
			Visible private industry sector support (i e. letter of support)
			Implementation vs preliminary phase (Implementation projects receive higher points than studies)
			Timeliness of project and likelihood it will succeed
			Diversity of funding partners and firmness of commitments
			Project budget well thought out and reasonable
			Degree of match funding (both committed and not, with higher points for committed)
15			Total Points - Design and Readiness and Fiscal



Project Name: Norcal Procurement Board Member Name: Celor Reuben Date Reviewed: 12/12/17

\_

- -

Funding Requested:

This rating sheet will be used to rate each project individually. After projects are rated individually, they will be given a comparative ranking and the top ranked projects may receive funding.

Economic Impact - 50 Points Available (check off boxes which apply, a project may receive full points in any one outcome, or for providing benefits across several. S = strong, M = moderate and W = weak on any given strategy)

S	M	W	
		$\left  \right\rangle$	Supports the development of pre-permitted commercial space
$\checkmark$			Reduces regulatory bottlenecks for business retention or creation
	$\checkmark$		Supports economic development infrastructure
	$\overline{\mathbf{v}}$		Benefits the base or Targets of Opportunity industries
	$\checkmark$		Develops strategies for economic development or supports existing strategies
<b>√</b>	-		Provides access to external markets or plugs the leaks
	$\checkmark$		Retains and grows existing businesses
		$\checkmark$	Provides workforce training
	$\checkmark$		Increases the number of new businesses through supporting entrepreneurship and innovation
		$\checkmark$	Leverages future funding or projects
		$\overline{\mathbf{V}}$	Increases prosperity by helping low-income individuals develop business skills
25			Total Points - Economic Impact

#### Impact on Environment and Quality of Life - 30 Points Available (check off all boxes which apply using the "strong, moderate, weak" scale)

S	M	W	
		$\overline{\mathbf{V}}$	Protects and/or improves the natural environment
			Supports sustainable use of environmental resources
			Preserves open spaces and working landscapes including ranches and other agricultural lands
			Utilizes environmental knowledge in the creation of jobs
		$\checkmark$	Builds leadership skills
	$\bigvee$		Project is in a geographically underserved area or serves an underserved population
	$\checkmark$		Revitalizes communities/infrastructure

		$\bigvee$	Utilizes existing buildings
			Fits with community image and identity
		$\lor$	Preserves cultural heritage
-			Contributes to Humboldt County being a desirable place to live
			Contributes to Humbold County being a desirable place to live

#### Project Design and Readiness and Fiscal - 20 Points Available (check off boxes which apply using the "strong, moderate, weak" scale)

S	М	W	
			Project fulfills an unmet need.
		$\checkmark$	Demonstrates cross-sector support (i e. government/private or cross industry)
	$\checkmark$		Ingredients for project success in place- research, planning, permitting
	$\bigvee$		Project scope contains sufficient detail to define success
	$\bigvee$		Visible private industry sector support (i.e. letter of support)
			Implementation vs preliminary phase (Implementation projects receive higher points than studies)
	$\Box$		Timeliness of project and likelihood it will succeed
		$\overline{}$	Diversity of funding partners and firmness of commitments
			Project budget well thought out and reasonable
		$\checkmark$	Degree of match funding (both committed and not, with higher points for committed)
10			Total Points - Design and Readiness and Fiscal



Project Name: Morther Cal Procurest Technical asist Funding Requested: \$23,550 Board Member Name: Rupp 40 Date Reviewed:

This rating sheet will be used to rate each project individually. After projects are rated individually, they will be given a comparative ranking and the top ranked projects may receive funding.

Economic Impact - 50 Points Available (check off boxes which apply, a project may receive full points in any one outcome, or for providing benefits across several. S = strong, M = moderate and W = weak on any given strategy)

S	М	W	
			Supports the development of pre-permitted commercial space
		X	Reduces regulatory bottlenecks for business retention or creation
			Supports economic development infrastructure
	X		Benefits the base or Targets of Opportunity industries
X			Develops strategies for economic development or supports existing strategies
X			Provides access to external markets or plugs the leaks
	X	X	Retains and grows existing businesses
	Í	X	Provides workforce training
		X	Increases the number of new businesses through supporting entrepreneurship and innovation
		X	Leverages future funding or projects
		X	Increases prosperity by helping low-income individuals develop business skills
4Đ	120		Total Points - Economic Impact
	000		

#### Impact on Environment and Quality of Life - 30 Points Available (check off all boxes which apply using the "strong, moderate, weak" scale)

S M w

	X	Protects and/or improves the natural environment
	X	Supports sustainable use of environmental resources
	X	Preserves open spaces and working landscapes including ranches and other agricultural lands
	X	Utilizes environmental knowledge in the creation of jobs
	X	Builds leadership skills
$\times$		Project is in a geographically underserved area or serves an underserved population
	X	Revitalizes communities/infrastructure

10		Total Points - Environment and Quality of Life
	X	Contributes to Humboldt County being a desirable place to live
	X	Preserves cultural heritage
	X	Fits with community image and identity
	X	Utilizes existing buildings
	X	Improves public or pedestrian transportation
	X	Builds public infrastructure

#### Project Design and Readiness and Fiscal - 20 Points Available (check off boxes which apply using the "strong, moderate, weak" scale)

SMW

X			Project fulfills an unmet need.
X			Demonstrates cross-sector support (i.e. government/private or cross industry)
X			Ingredients for project success in place- research, planning, permitting
X			Project scope contains sufficient detail to define success
	X		Visible private industry sector support (i.e. letter of support)
	X		Implementation vs preliminary phase (Implementation projects receive higher points than studies)
	Х		Timeliness of project and likelihood it will succeed
		X	Diversity of funding partners and firmness of commitments
	X		Project budget well thought out and reasonable
X			Degree of match funding (both committed and not, with higher points for committed)
5			Total Points - Design and Readiness and Fiscal



Project Name: Norcal PTAC Board Member Name: Webb Date Reviewed: 11-7-2017

Funding Requested:

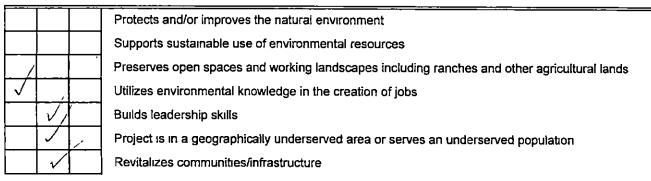
This rating sheet will be used to rate each project individually. After projects are rated individually, they will be given a comparative ranking and the top ranked projects may receive funding.

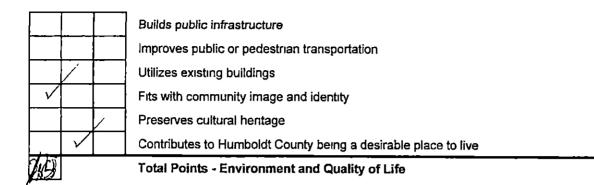
Economic Impact - 50 Points Available (check off boxes which apply, a project may receive full points in any one outcome, or for providing benefits across several. S = strong, M = moderate and W = weak on any given strategy)

S	М	W	
			Supports the development of pre-permitted commercial space
			Reduces regulatory bottlenecks for business retention or creation
			Supports economic development infrastructure
$\checkmark$		X	Benefits the base or Targets of Opportunity industries
	$\checkmark$		Develops strategies for economic development or supports existing strategies
·	$\checkmark$		Provides access to external markets or plugs the leaks
	$\checkmark$		Retains and grows existing businesses
			Provides workforce training
			Increases the number of new businesses through supporting entrepreneurship and innovation
	$\checkmark$		Leverages future funding or projects
			Increases prosperity by helping low-income individuals develop business skills
30			Total Points - Economic Impact

#### Impact on Environment and Quality of Life - 30 Points Available (check off all boxes which apply using the "strong, moderate, weak" scale)

#### S M W





#### Project Design and Readiness and Fiscal - 20 Points Available (check off boxes which apply using the "strong, moderate, weak" scale)

S	М	W	
V			Project fulfills an unmet need.
$\checkmark$			Demonstrates cross-sector support (i.e government/private or cross industry)
	~	, 	Ingredients for project success in place- research, planning, permitting
	-  -	$\checkmark$	Project scope contains sufficient detail to define success
/			Visible private industry sector support (i.e. letter of support)
$\checkmark$			Implementation vs preliminary phase (Implementation projects receive higher points than studies)
		,	Timeliness of project and likelihood it will succeed
	$\checkmark$	,	Diversity of funding partners and firmness of commitments
	<ul> <li>✓</li> </ul>		Project budget well thought out and reasonable
$\checkmark$			Degree of match funding (both committed and not, with higher points for committed)
ad			Total Points - Design and Readiness and Fiscal





Project Name: PTAC Board Member Name: 65 Date Reviewed: 12-12-2017

Funding Requested: \$23,550 DISQUALIFIED OG MATCH

This rating sheet will be used to rate each project individually. After projects are rated individually, they will be given a comparative ranking and the top ranked projects may receive funding.

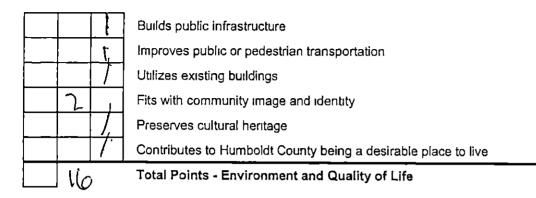
Economic Impact - 50 Points Available (check off boxes which apply, a project may receive full points in any one outcome, or for providing benefits across several. S = strong, M = moderate and W = weak on any given strategy)

S	М	W	
		4	Supports the development of pre-permitted commercial space
		$\left  t \right $	Reduces regulatory bottlenecks for business retention or creation
	2	0	Supports economic development infrastructure
	2		Benefits the base or Targets of Opportunity industries
	2:		Develops strategies for economic development or supports existing strategies
	2		Provides access to external markets or plugs the leaks
		1	Retains and grows existing businesses
		ľ	Provides workforce training
		[·	Increases the number of new businesses through supporting entrepreneurship and innovation
		ŀ	Leverages future funding or projects
		ŀ	Increases prosperity by helping low-income individuals develop business skills
	F	7	Total Points - Economic Impact

#### Impact on Environment and Quality of Life - 30 Points Available (check off all boxes which apply using the "strong, moderate, weak" scale)

#### S M W

	Protects and/or improves the natural environment
	Supports sustainable use of environmental resources
(:	Preserves open spaces and working landscapes including ranches and other agricultural lands
	Utilizes environmental knowledge in the creation of jobs
2	Builds leadership skills
2	Project is in a geographically underserved area or serves an underserved population
	Revitalizes communities/infrastructure



#### Project Design and Readiness and Fiscal - 20 Points Available (check off boxes which apply using the "strong, moderate, weak" scale)

S	М	W	
30			Project fulfills an unmet need.
$\tilde{\mathcal{V}}$			Demonstrates cross-sector support (i.e. government/private or cross industry)
			Ingredients for project success in place- research, planning, permitting
		0	Project scope contains sufficient detail to define success
		0	Visible private industry sector support (i e. letter of support)
2			Implementation vs preliminary phase (Implementation projects receive higher points than studies)
	1		Timeliness of project and likelihood it will succeed
		$\left[ \mathcal{N}\right]$	Diversity of funding partners and firmness of commitments
-		Ø	Project budget well thought out and reasonable
		$\bigcirc$	Degree of match funding (both committed and not, with higher points for committed)
	$\mathcal{L}$		Total Points - Design and Readiness and Fiscal
	. 0	•	



0